

Student's Manual for submission of Online Registration Form

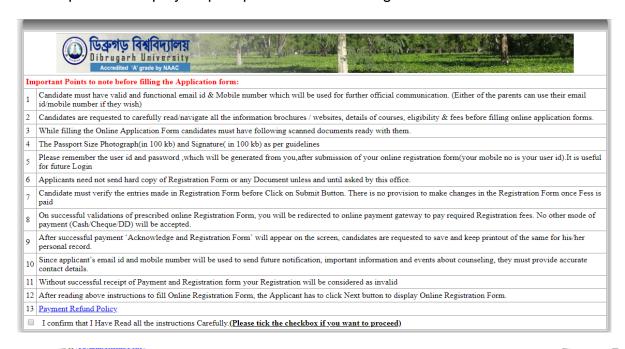
Pre-requisites:

- 1. Scanned copy of the photograph of the student (Maximum File Size 100 kb)
- 2. Scanned copy of the signature of the student (Maximum File Size 100 kb)
- 3. The scanned copies should be in JPG or JPEG format.
- 4. A valid mobile number.
- 5. A valid email account.
- 6. Debit Card/ Credit card/ Net banking facility to pay the Registration Fee.

Good speed Internet connection is recommended to use the application.

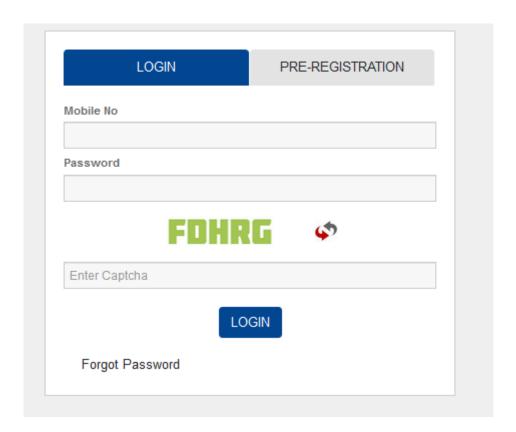
Website is accessible in the link https://dibruexam.in/

Please proceed step by step as per the instructions given.



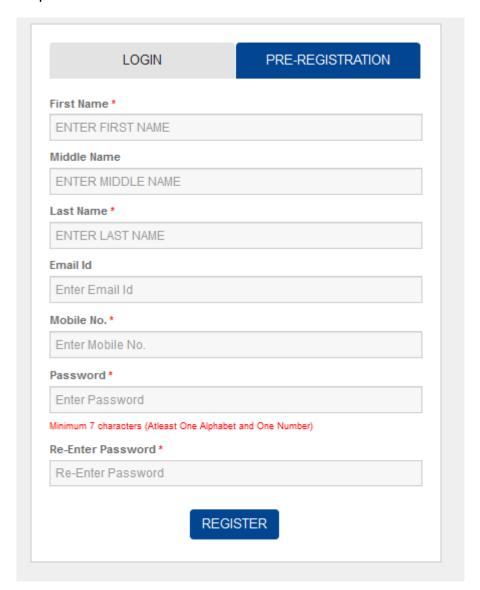


The next screen appears as below:





First time user shall click on **Pre-Registration** tab and submit the registration form with all the required details

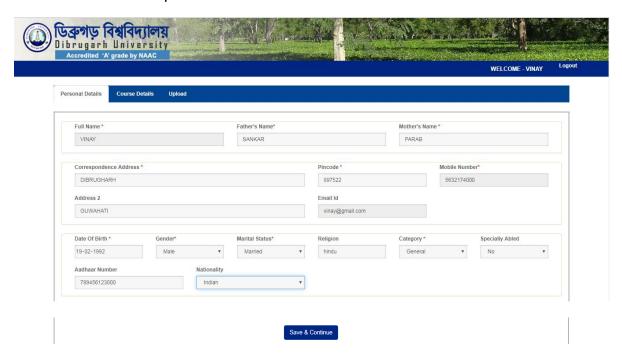


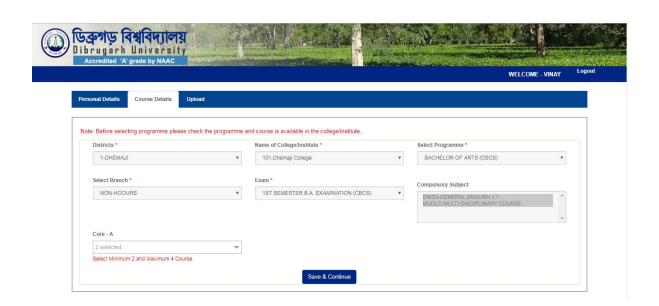
After successfully submitting the registration form, user will get sms on registered mobile number containing details of user id and password. Please keep this sms for future reference.

After getting user id and password, user has to login and submit the remaining details of registration form



After successful login, registration form will display three tabs - Personal Details, Course Details and Upload.

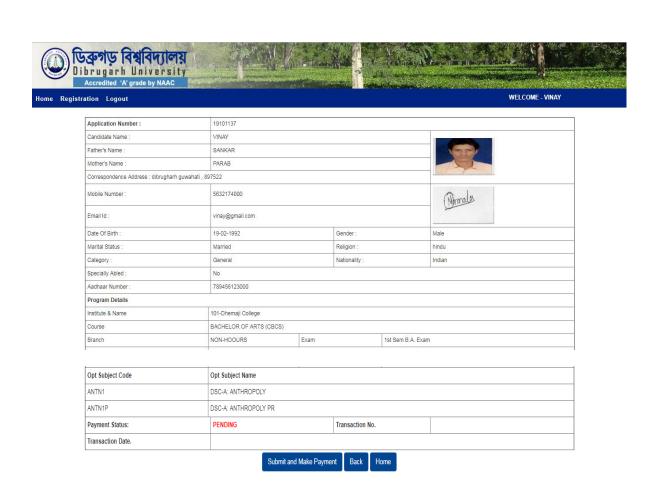








Application Form





Payment Page:



After successful payment, please print the receipt and the registration form.

Please keep these print outs for future reference.

